
App Feedback

Booking Screen

The first user is accepted without asking for phone number in the guest list and also it doesn't validate email or phone number, no matter what format do I enter.

While looking at available dates, the months which are not available are still being shown. This is confusing. We already discussed that this should be disabled and also the previous dates, which have already passed, should not be browsable.





Tour 02 (Un-Confirme... Dubai - United Arab Emir... Client: Maryyy Freijjj Start Time: 16:30:00

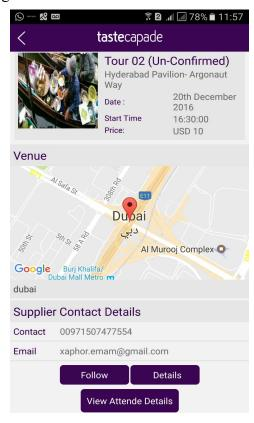
Thank you for your reservation. You will be hearing from us within 24 hours on the status of your booking. Don't worry, your card has not been charged yet and will only be charged upon confirmation of the booking. Your voucher can be found under reservations in your profile.

By making this booking, you have just contributed to the Feed Young Minds program. You can know more about it

Please change the voucher background color to the new one, also, under 'Start Time:' can we also keep the date of reservations? Its missing right now.

Also, 'View Details' is repeating the supplier details. Supplier/Tour Operator details are already showing in upcoming tours. So there is no use of 'View Details' button. Either we can replace it with something useful or remove it.

Further, supplier/Tour Operator phone number and email are clickable, but they doesn't feel like clickable just by mere sight. Either we should change link color or make it bold and slightly bigger to give the user a visual clue that such details are clickable/ready to tap.



When the dates are suggested by the supplier/tour operator, they should show one the first page, so that its easier and clear for the user to see the suggested dates. Right now its hidden behind 'View Attendee Details' button. Once you click that button it shows you 'View Suggested dates' button, and once you click that button, then you can see the suggested dates. It think its many levels deep and down. Just keep it simple under 'View Attendee Details' if there are any suggested dates.

Search

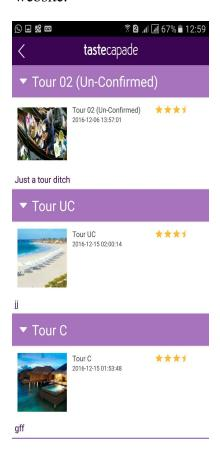
When searching tours, if there are no tours available, it should show that kind of message. Right now its not showing any message if no tours are available.

Also, in search function, the list view should be default instead of Map view.

Another major flaw in the search is: when you tap open dates to search, you can navigate backwards in time. It shouldn't be the case. Users can only check available tours against dates which are in future or today. Not in the past.

User Reviews

In user profile section, when users go to their reviews page under profile tab, this is what they see. They can not edit/delete their reviews any more. Please enable the functionality as its available on the website.



Also, the same is happening for the user photos under the profile tab. If a user is eligible to upload photos to certain tours, the option should be available right there. Also, if users have already uploaded the photos to certain tours, they should be viewable and deletable there. This is how it works on website. Please make an account on life website, test it with certain bookings.

Supplier/Partner Side

On Partner side of the app, once you log in, you can't log out. Please check this latest bug. We had to uninstall the app and reinstall again in order to change the view as a user.

Also, you may also go ahead and put the website on live server for testing. But please remember to test the tours and suppliers that are listed here:

Tours:

- 1. Sri Lankan Cooking Class (Unconfirmed Cooking Class)
- 2. Old Dubai Cultural Food Tour (Confirmed Tour)

Suppliers

The suppliers for the above tours are:

Sri Lanks Tour – username: kodimeena password:

Old Dubai Food Tour – username: tastecapade password:

Payment Gateway:

This is Moneris gateway for the live/production website and it charges the real cards.

For **confirmed tours**, please forward the request to this url with following credentials:

URL: https://www3.moneris.com/HPPDP/index.php

ps store id: QVEV891922

hpp key: hpLLPC7H519J

These requests will be captured.

for **unconfirmed tours**, forward the request to the url with these credentials:

URL: https://www3.moneris.com/HPPDP/index.php

ps store id: UXLT291922

hpp key: hpO7CLM5V1S5

These request will be **authorized** only and only later captured.

How to Integrate with Moneris for Authorized transactions?

The requests which were **authorized before**, need to be captured in order for the funds to be transferred to tastecapade from the user card, when the supplier/tour operator confirms the date, suggests the date and the user confirm, only then these requests will be charged by sending the request to moneris API with following to credentials: you should make this array and send the request to API:

The complete code for the API request is present in PHP in supplier_controllers folder in the 'SupplierTourDetail' controller inside the function confirmBooking()

Please check it. You may need to do the same with Java which is easily available on Moneris documentation and its Github. Please refer to Java code for the same. But our website provides working example of the php code.

Let us know if you find any problem.

Thank you.